Programming unit For temperature transmitters and resistance thermometers Model PU-448

WIKA data sheet AC 80.16

Applications

- For easy configuration of digital temperature transmitters and compact thermometers with integrated transmitter
- For use with the WIKAsoft-TT configuration software

Special features

- Easy to use
- LED status/diagnostic displays
- Compact design
- No further power supply is needed for either the programming unit or for the transmitter
- No driver installation needed (Windows[®] standard drivers are used)



Programming unit model PU-448 with magWIK

Description

With this programming unit model PU-448 digital temperature transmitters and compact thermometers with integrated transmitter working with the WIKA-internal protocol can be configured very easily and time-efficiently.

The programming unit provides a detailed status/diagnostic display and checks, for each contact, the connection between PC and programming unit as well as the connection between the programming unit and the transmitter.

Coloured LEDs indicate to the operator the current status of the connection. This ensures that faulty connections are reported immediately. Through the colour display, errors are very easily pinpointed.

The programming unit needs no additional voltage supply. The required voltage is taken entirely from the USB interface. Together with the WIKAsoft-TT configuration software, a very useful tool has therefore been created, with which one can configure temperature transmitters or compact thermometers very easily and extremely quickly.

The electrical connection of the terminals for the configuration of the head-mounted temperature transmitter version is achieved using the magWIK quick connector (patent applied for, Patent No. 102009044676.1).

For the connection to the compact thermometers with coupler connectors, suitable adapter cables are available.

 $\mathsf{Windows}^{\circledast}$ is a registered trademark of Microsoft Corporation in the United States and other countries.

WIKA data sheet AC 80.16 · 03/2016

Data sheets showing similar products and accessories: Temperature transmitters; models T12 and T24; see data sheets TE 12.03 and TE 24.01 Resistance thermometer for sanitary applications; models TR21-A, TR21-B, TR21-C; see data sheets TE 60.26, TE 60.27, TE 60.28 Resistance thermometer, compact design; model TR30; see data sheet TE 60.30 Miniature resistance thermometer; models TR31, TR33, TR34; see data sheets TE 60.31, TE 60.33, TE 60.34



Page 1 of 4

Specifications	Programming unit model PU-448	
USB interface	USB connector type A to 9-pin Sub-D connector	
Voltage supply	The PU-448 and therefore also the connected transmitters/thermometers are powered through the USB port. Thus no additional voltage supply is needed.	
Power supply	100 mA at +5 V, via USB port	
Connection to computer	USB connector	
Connection to transmitter	 2 x Ø 2 mm banana plugs (with magWIK quick connector) Adapter cable for M12 connector Adapter cable for angular DIN connector, form A 	
Output voltage	Max. 18 V	
Operating temperature	0 50 °C	
Storage temperature	-40 +85 °C	
Relative humidity	0 95 % r. h.	
Dimensions Case Test clip cable	75 x 33.3 x 15 mm, ABS industrial case 2 m (2-wire)	
Electromagnetic compatibility (EMC)	EN 61326 emission (group 1, class B) and interference immunity (industrial application)	

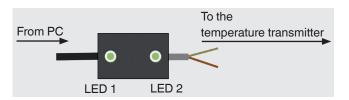
For instruments with a serial number < S#10000 the function is not ensured with all current transmitter models.

WIKAL PU-448	CE
S#10450 Configuration interface for devices with Internal-WIKA-protocol Ambient temp. 0 50 °C	≜⊒ 10/2013
WIKA Alexander Wiegand SE & Co.KG D-63911 Klingenberg Made in Germany www.wika.de	

LED diagnostics

The model PU-448 programming unit is fitted with 2 LEDs for clear status indication. Through changes in colour, detailed status diagnostics are possible.

For further information on the LED diagnostics, see the operating instructions.



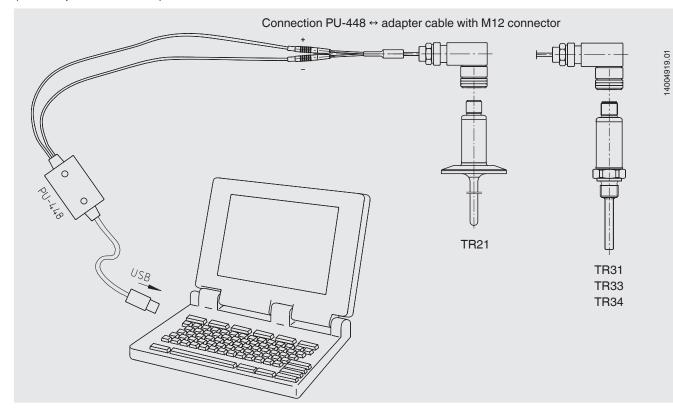
Connecting the PU-448 programming unit

Quick connector magWIK

(with temperature transmitter)

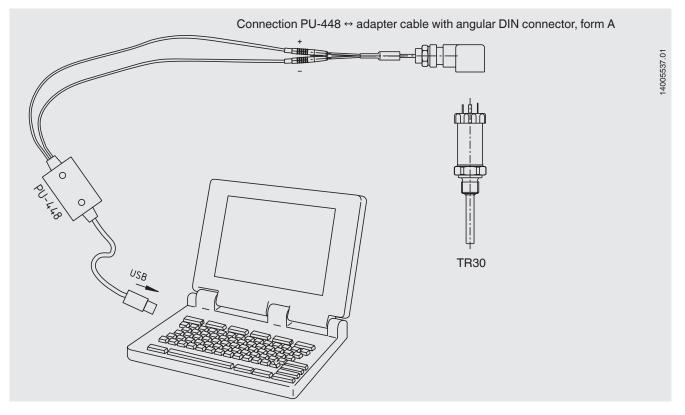


Adapter cable for M12 connector (with compact thermometer)



Adapter cable for angular DIN connector, form A

(with model TR30 resistance thermometer)



Order numbers

Products	Order number
Programming unit model PU-448 (incl. magWIK)	11606304
Quick connector magWIK	14026893
Adapter cable for M12 connector	14003193
Adapter cable for angular DIN connector, form A	14005324
Software WIKAsoft-TT	Free download from www.wika.com/Download Configuration of all other temperature transmitters (excluding HART [®] , Profibus [®] PA)

Ordering information

To order the described product the order number is sufficient.

© 2011 WIKA Alexander Wiegand SE & Co. KG, all rights reserved. The specifications given in this document represent the state of engineering at the time of publishing. We reserve the right to make modifications to the specifications and materials.

Page 4 of 4

WIKA data sheet AC 80.16 · 03/2016



WIKA Alexander Wiegand SE & Co. KG Alexander-Wiegand-Straße 30 63911 Klingenberg/Germany Tel. +49 9372 132-0 Fax +49 9372 132-406 info@wika.de www.wika.de